
# GLOBAL LIFT CORP



# Owner's Manual ROTATIONAL SERIES R-375



684 N Port Crescent Rd Suite C Bad Axe, MI 48413 Toll Free: 866-712-0606

Fax: 989-269-5902 www.globalliftcorp.com



# ROTATIONAL SERIES POOL LIFTS R-375

### TABLE OF CONTENTS

| INTRODUCTION                             | PAGE – 3         |
|--|------------------|
| ADA GUIDELINES FOR PLACEMENT             | PAGE – 4         |
| 24 VOLT BATTERY SYSTEM/WITH CONTROLS     | PAGE – 5         |
| ROTATIONAL SERIES OPERATING INSTRUCTIONS | PAGE – 6         |
| UNIT MAINTENANCE AND CARE                | <b>PAGE</b> – 7  |
| TROUBLE SHOOTING                         | PAGE – 8         |
| WARRANTY INFORMATION                     | PAGE - 9/10/11   |
| WARRANTY REGISTRATION                    | <b>PAGE - 12</b> |



### **INTRODUCTION**

# Your Number One Choice for Commercial Pool Access Equipment

Global Lift Corp. is located in Mid Michigan, Global Lift Corp. prides itself in manufacturing top of line quality aquatic access equipment. Global Lift Corp.'s key staff has a century of combined industry experience and we take pride in each and every product that we build. Our Company is ISO Certified and our products are manufactured in the United States. Global Lift Corp uses only the finest materials and processes to provide our customers with the highest quality products while still maintaining a price competitive edge.

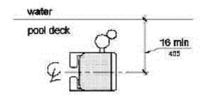
Lee Steinman, President of Global Lift Corp. has over 25 years of manufacturing experience and is dedicated to provide strict quality guidelines, competitive pricing, value, unique features, full line of products and overall customer satisfaction.

Global Lift Corp. currently offers several different models of pool and spa access lifts, always creating, changing, and improving the quality and features of our products with the customer in mind.

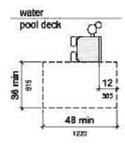
We thank you for your interest in our products and truly believe you will not be disappointed when you incorporate Global Lift Corp. products at your aquatic facility.

### ADA GUIDELINES FOR POOL LIFT PLACEMENT

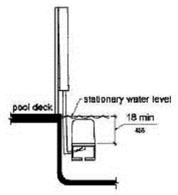
- 1. Pool Lift Location. Pool lifts shall be located where the water level does not exceed 48 inches (1220 mm).
- Seat Location. In the raised position, the centerline of the seat shall be located over the deck and 16 inches (405 mm) minimum from the edge of the pool. The deck surface between the centerline of the seat and the pool edge shall have a slope not steeper than 1:48.



3. Clear Deck Space. On the side of the seat opposite the water, a clear deck space shall be provided parallel with the seat. The space shall be 36 inches (915 mm) wide minimum and shall extend forward 48 inches (1220 mm) minimum from a line located 12 inches (305 mm) behind the rear edge of the seat. The clear deck space shall have a slope not steeper than 1:48.



4. Submerged Depth. The lift shall be designed so that the seat will submerge to a water depth of 18 inches (455 mm) minimum below the stationary water level. To make sure the lift has enough clearance the lift should be installed at a location with 44"-48" of Water depth



#### 24 VOLT BATTERY SYSTEMS WITH CONTROLS

All of Global Lift Corp's Rotational Series Lifts are equipped with a sealed 24 volt battery that is rechargeable. Along with a charging unit, hand held controller and control compartment. The 24 volt battery mounts right above the control compartment and the battery simply snaps in.

The unit is operated by the 2 button easy to use controls, the arrow pointing down the lift will lower itself when depressed, the arrow that points up, depress and that will raise the unit. If you hear the low battery indicator tone "Do Not Use the Lift" remove the battery from the unit and recharge the battery.

When the unit is not in use, remove the battery and place it on the charger. The battery should never be left on the lift when not in use.

#### RECHARGING THE BATTERY:

Remove battery from the unit by unclipping from the control compartment. Place the battery in the charging unit. When the battery is charging the light will be illuminated, once fully charged the charge light will go off and then the battery is ready for use in your commercial series pool lift.



# ROTATIONAL SERIES POOL LIFT OPERATING INSTRUCTIONS

Prior to using the Rotational Series Pool Lift, perform a test run of the lift empty. Once that is completed and the lift is back to original position, make sure that the arm lifts are in the up position and the seatbelt is unbuckled, once acknowledged you are ready!

Once you are in the seat, buckle the seatbelt (make sure it is snug) and lower the arm rails. Before you attempt to operate the lift, make sure the pathway is clear from any obstacles.

Once you have the 2 button easy controls in your hand, press the arrow that specifies down, keep in mind you don't have to go to the bottom of the cycle, you can stop the lift whenever you deem comfortable to exit the lift. However when exiting the pool while on the lift, you should complete the cycle back to the top to have a completely safe exit from the pool.

Once submerged into the pool, unbuckle the seatbelt and raise the armrest and slide off of the seat. Once you are done with your pool activity, make sure the seat is lowered sufficiently to allow you too easily slide back into the chair. Once you are seated, buckle the seatbelt and make sure that it is snug, lower the armrest.

Next, to raise the lift chair out of the pool, make sure you press the button/arrow that represents up on the control. Apply continuous pressure until the lift comes to a complete stop at the end of the complete up cycle on the deck. You now can unbuckle the seatbelt and raise the arm rest and exit the unit.



## **Maintenance**

Regular servicing will help prolong the life of your lift. Routine maintenance and cleaning is very important. The following is a routine maintenance you should follow.

### **Daily**

- Check and charge battery
- Test for normal operations
- Inspect your lift
- Clean the lift and seat
- Cover and store lift after use

### Weekly

Overview Daily Checklist

### **Monthly**

- o Inspects all connections, frame, seat etc,
- Clean battery connections
- Clean metallic surfaces with wax cleaner

The maintenance provision of the ADA states that "a public accommodation shall maintain inoperable working condition those features of facilities and equipment that are required to be readily accessible to and usable by persons with disabilities"



### TROUBLESHOOTING GUIDE

Before any troubleshooting commences make sure the battery has a full charge!

(1) Does the lift raise or lower

NO

- (a) Check the battery connection and reconnect
- (b) Check hand controls, make sure they are connected properly
- (c) Check for any lose wires on the control compartment
- (d) Check the connection cable for damage
- (2) Did the lift stop moving over water and is stuck? Yes
  - (a) Have a person or attendant push the emergency return button
  - (b) The button is located under the main controls on the lift. It is orange in color.
  - (c) The emergency button overrides the hand controls in case they have failed.
  - (d) If the above does not work then recheck the battery, battery connection or the controls are not connected properly.



### **Global Lift Corp Lifetime Limited Warranty**

Global Lift Corp lifts have a **Lifetime Limited Warranty** on the metal components of the frame, not including the powder coating process. Global Lift Corp warrants to the original retail end user that products manufactured by Global Lift Corp, when installed properly in accordance to the assembly and installation instructions, and when properly used and maintained, will be free from material defects and workmanship as stated below:

- Warranty starts from date of original purchase
- Fill out the Product Registration Form
- Metal structure (not including powder coat) Lifetime Limited
- Actuator and controls 2 years from date of purchase
- Battery 1 year from date of purchase

This warranty does not cover if damages are due to accident, abuse, negligence, misuse, exceed the weight capacity for model purchased, failure to install or to assemble the product in accordance with the installation and assembly instructions, normal wear and tear from day to day use, not maintained properly, if unit is altered or repaired without written approval of Global Lift Corp – All Warranties are Void.

To commence the warranty claim process of a Global Lift Corp product, in writing provide place of purchase along with the product name and description, date of installation and the a detailed description of the defect, along with a photo of the entire product and claimed defect. Prior to a 30 day period after receiving the written warranty claim by Global Lift Corp and barring any unforeseen delays the claimant will be notified of Global Lift Corp's decision regarding the claim.

If the request made by Global Lift Corp for the product to be returned to its factory or distributor of choice for inspection and/or repair, purchaser will be liable for "Freight Prepaid". Global Lift Corp at its option will replace or repair the defective item and deliver the repaired product or replacement to the buyer of the product, freight prepaid by the purchaser to the destination on file in regards to the original order. Parts and Products returned for replacement to Global Lift Corp shall remain the property of Global Lift Corp under this limited warranty.

A new warranty period shall not be established for any repaired or replaced products. Replaced or repaired products will remain under warranty only for the remainder of the original warranty period for the original product purchased. No person or organization is authorized to make any other specific or implied warranties on behalf of Global Lift Corp.

THE WARRANTIES ARE IN LIEU OF ALL OTHER WARRANTIES, EXPRESSED OR IMPLIED, WHICH ARE HEREBY DISCLAIMED AND EXCLUDED, INCLUDING WITHOUT LIMITATION ANY WARRANTY OF MERCHANTABILITY OR FITNESS FOR A PARTICULAR PURPOSE OR USE.

IN NO EVENT SHALL GLOBAL LIFT CORP BE LIABLE FOR ANY INCIDENTAL, CONSEQUENCIAL, INDIRECT, SPECIAL EXEMPLARY OR PUNITIVE DAMAGES OR LOST PROFITS FROM ANY BREACH OF THIS LIMITED WARRANTY. THE SOLE AND EXCLUSIVE REMEDY OF THIS WARRANTY IN REGARDS TO GLOBAL LIFT CORP'S PRODUCT SHALL BE LIMITED TO REPLACEMENT OR REPAIR AT A GLOBAL LIFT CORP'S FACILITY OR A DULY APPOINTED DISTRIBUTOR'S LOCATION OR AT A GLOBAL LIFT CORP'S DESIGNATED LOCATION. IN NO EVENT SHALL GLOBAL LIFT CORP LIABILITY EXCEED THE ENTIRE AMOUNT PAID TO GLOBAL LIFT CORP BY THE ORIGINAL PURCHASER IN REGARDS TO THE DEFECTIVE OR FAILED PRODUCT.

NO REPRESENTATIVE OF GLOBAL LIFT CORP SUCH AS AGENTS, DISTRIBUTORS AND DEALERS HAS THE AUTHORITY TO ALTERIN ANY FASHION THE TERMS OF THIS WARRANTY AND GLOBAL LIFT CORP IS "NOT" RESPONSIBLE FOR REPRESENTATION, UNDERTAKING OR WARRANTY MADE BY ANY OTHER PERSON BEYOND THE WARRANTIES EXPRESSED SET FORTH IN THIS WARRANTY.



### PRO-RATED EXTENDED WARANTY

**Year 3:** 50% Coverage (Customer is responsible for 50% of the replacement cost)

**Year 4:** 30% Coverage (Customer is responsible for 70% of the replacement cost)

\*\*\*THIS IS THE EXCLUSIVE WRITTEN EXTENDED WARRANTY OF THE ORIGINAL WARRANTY PURCHASER AND ALL STANDARD WARRANTY TERMS & CONDITIONS APPLY UNLESS OTHERWISE STATED\*\*\*



### GLOBAL LIFT CORP WARRANTY REGISTRATION PURCHASED BY:

| Company Name:                 | Contact:                                |                   |                             |  |
|-------------------------------|---|-------------------|-----------------------------|--|
| City:                         |   | State:            |                             |  |
| Phone: ()                     |   |                   |                             |  |
| DEALER:                       |   |                   |                             |  |
| Name:                         | Phone Number                            |                   |                             |  |
| City:                         | State:                                  |                   | Zip:                        |  |
| Phone: ()                     |   |                   |                             |  |
|                               | Serial Number:                          |                   |                             |  |
| Color:                        | Purchase Price: \$                      | Date Pur          | rchased:                    |  |
| have read and I accept        | the warranty terms.                     |                   |                             |  |
|                               |   | Date:             |                             |  |
| This card must be completed a | and returned to Global Lift Corp within | 30 days of purcha | se date to assure coverage. |  |

Please mail to: Global Lift Corp, 684 N Port Crescent Suite C, Bad Axe, MI 48413